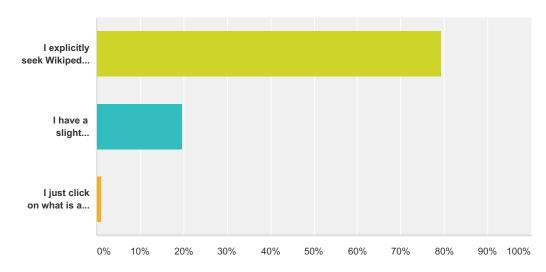


# Q1 How many distinct Wikipedia pages do you read per week on average?

Answer Choices	Responses	
less than 1	0.00%	0
1 to 10	0.00%	0
11 to 25	0.00%	0
26 or more	100.00%	179
Total		179

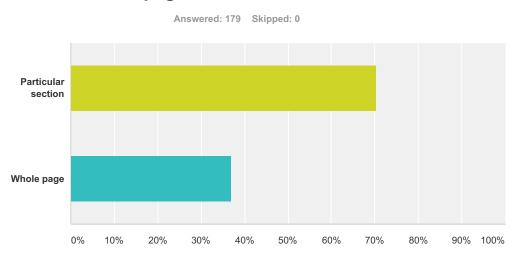
### Q2 On a search engine (e.g. Google) results page, do you explicitly seek Wikipedia pages, or do you passively click on Wikipedia pages only if they show up at the top of the results?





Answer Choices	Responses	
I explicitly seek Wikipedia pages	79.33%	142
I have a slight preference for Wikipedia pages	19.55%	35
I just click on what is at the top of the results	1.12%	2
Total		179

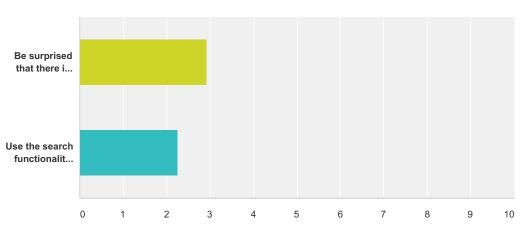
# Q3 Do you usually read a particular section of a page or the whole article?



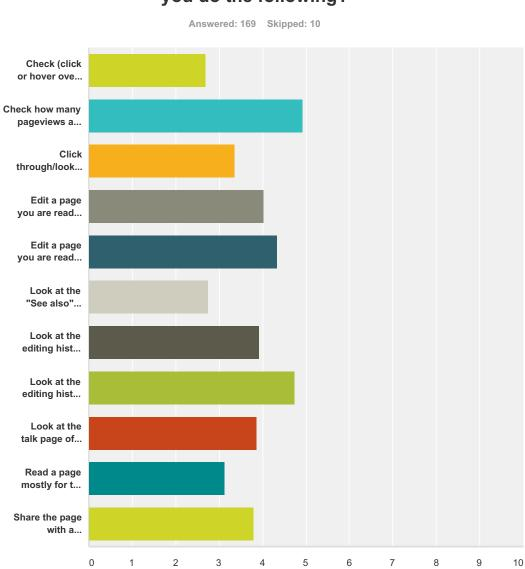
Answer Choices	Responses
Particular section	<b>70.39%</b> 126
Whole page	<b>36.87%</b> 66
Total Respondents: 179	

## Q4 How often do you do the following?





	Several times per week	About once per week	About once per month	About once per several months	Never/almost never	Total	Weighted Average
Be surprised that there is no Wikipedia page on a topic	<b>5.68%</b> 10	<b>34.09%</b> 60	<b>31.25%</b> 55	<b>19.32%</b> 34	<b>9.66%</b> 17	176	2.93
Use the search functionality on Wikipedia	<b>54.55%</b> 96	<b>15.34%</b> 27	<b>2.84%</b> 5	<b>4.55%</b> 8	<b>22.73%</b> 40	176	2.26



Q5 For	what fraction of pages you read do
	you do the following?

	For every page	For most pages	For some pages	For very few pages	Never	Total	Weighted Average
Check (click or hover over) at least one citation to see where the	10.65%	30.77%	41.42%	13.02%	4.14%		
information comes from on a page you are reading	18	52	70	22	7	169	2.69
Check how many pageviews a page is getting (on an external site or	0.00%	0.59%	1.18%	4.14%	94.08%		
through the Pageview API)	0	1	2	7	159	169	4.92
Click through/look for at least one cited source to verify the information	2.37%	11.83%	42.01%	34.91%	8.88%		
on a page you are reading	4	20	71	59	15	169	3.36
Edit a page you are reading because of grammatical/typographical	0.59%	2.96%	27.22%	32.54%	36.69%		
errors on the page	1	5	46	55	62	169	4.02
Edit a page you are reading to add new information	0.00%	0.59%	9.47%	44.97%	44.97%		
	0	1	16	76	76	169	4.34

Look at the "See also" section for additional articles to read	5.92%	33.14%	42.60%	15.98%	2.37%		
	10	56	72	27	4	169	2.7
ook at the editing history of a page you are reading	0.00%	3.55%	23.67%	50.30%	22.49%		
	0	6	40	85	38	169	3.9
_ook at the editing history solely to see if a particular user wrote the	0.00%	1.18%	2.96%	17.75%	78.11%		
page	0	2	5	30	132	169	4.7
Look at the talk page of a page you are reading	0.00%	4.14%	24.26%	52.66%	18.93%		
	0	7	41	89	32	169	3.
Read a page mostly for the "Criticisms" or "Reception" (or similar)	1.18%	20.12%	52.07%	16.57%	10.06%		
section, to understand different views on the subject	2	34	88	28	17	169	3.1
Share the page with a friend/acquaintance/coworker	0.00%	2.37%	35.50%	43.20%	18.93%		
	0	4	60	73	32	169	3.



Answered: 0 Skipped: 179

Answer Choices	Responses	
<18	0.00%	0
18 - 29	0.00%	0
30 - 44	0.00%	0
45 - 59	0.00%	0
60+	0.00%	0
Total		0

## Q7 What is your gender?

Answered: 0 Skipped: 179

Answer Choices	Responses
Female	<b>0.00%</b> 0
Male	<b>0.00%</b> 0
Total	0

### Q8 How much total combined money did all members of your HOUSEHOLD earn last year?

Answered: 0 Skipped: 179

Answer Choices	Responses	
\$0 to \$9,999	0.00%	0
\$10,000 to \$24,999	0.00%	0
\$25,000 to \$49,999	0.00%	0
\$50,000 to \$74,999	0.00%	0
\$75,000 to \$99,999	0.00%	0
\$100,000 to \$124,999	0.00%	0
\$125,000 to \$149,999	0.00%	0
\$150,000 to \$174,999	0.00%	0
\$175,000 to \$199,999	0.00%	0
\$200,000 and up	0.00%	0
Prefer not to answer	0.00%	0
Total		0

## **Q9 US Region**

Answered: 0 Skipped: 179

Answer Choices	Responses	
New England	0.00%	0
Middle Atlantic	0.00%	0
East North Central	0.00%	0
West North Central	0.00%	0
South Atlantic	0.00%	0
East South Central	0.00%	0
West South Central	0.00%	0
Mountain	0.00%	0
Pacific	0.00%	0
Total		0

## Q10 Device Types

Answered: 0 Skipped: 179

Answer Choices	Responses
iOS Phone / Tablet	0.00%
Android Phone / Tablet	0.00%
Other Phone / Tablet	0.00%
Windows Desktop / Laptop	0.00%
MacOS Desktop / Laptop	0.00%
Other	0.00%
Total	(